



6 Ton Lever Chain Hoist 5 ft G80 Chain

Key features

- Lifting Capacity: Supports loads up to 6 tons (12,000 lbs), making it ideal for demanding lifting and pulling operations.
- Lifting Height: Features a 5-foot chain, providing sufficient reach for many applications while maintaining compactness.
- Heavy-Duty Construction: Built from high-quality materials designed to withstand rigorous use, ensuring long-lasting performance.
- 3 Year Warranty, Customer Support and Service in the USA

Lever Chain Hoist Description

The 6 Ton Lever Chain Hoist is a powerful and reliable lifting solution designed for heavy-duty applications. With a lifting capacity of 6 tons (12,000 lbs) and a 5-foot G80 chain, this hoist is perfect for various industrial and commercial tasks that require strength and durability.

Prowinch Lever Chain Hoist

All of our **Lever Chain Hoists** are created with the goal of offering the best price-performance ratio. Key components such as lifespan factors are constantly tested and improved in order to offer the best product for the price.

Braking System

The reliable double pawl brake system is tested at 125% of the hoist capacity.

info@prowinch.com



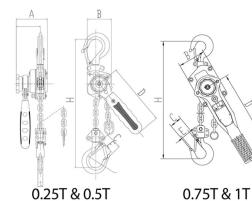


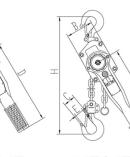
PWYAL600

Technical Specifications

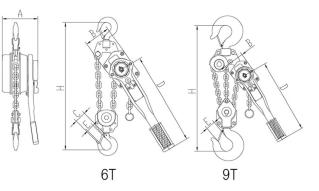
Rated Load Capacity	13230 lb / 6000 kg	Load Chain Size	Ø10 mm
Standard Lifting Height	5 ft / 1.5 m	Chain Falls	2
Lever Force	75 lb / 34 kg	Standards Compliance	ANSI/ASME B30.21, EN13157, ISO 16877-2008
Load Chain Type	G80	Warranty	3 Year

MODEL	PWYAL025	PWYAL050	PWYAL075	PWYAL100	PWYAL150	PWYAL300	PWYAL600	PWYAL900
Α	3.1 in / 78.5mmm	3.7 in / 95mm	5.8 in / 148mm		6.8 in / 172mm	7.9 in / 200mm		
В	2.4 in / 62mm	2.7 in / 68mm	3.5 in .	/90mm	3.9 in / 98mm		4.5 in / 115mm	
с	1.4 in / 36mm	1.7 in / 42mm	1.5 in/ 37mm	1.7in / 45mm	1.9 in / 47mm	2.5 in / 63mm	3.1 in / 78mm	
D	5.9 in / 150mm	8.4 in / 215mm	11 in / 280mm			16.1 in / 410mm		
E	0.8 in / 21mm	0.9 in/ 24.5mm	1.1 in / 28mm	1.2in / 33mm	1.5 in / 33.5mm	1.7 in / 43.5mm	2.0 in / 51mm	2.5 in / 64mm
н	8.3 in / 210mm	10 in / 255mm	12.7 in / 325mm	12.7 in / 325mm	15 in / 380mm	19 in / 480mm	24.5 in / 620mm	27 in / 690mm





1.5T & 3T



Unit Weight & Dimensions

Total Unit Weight

59 lbs / 27 Kg

Packaging Weight & Dimensions

Package 1 Net Weight	59 lbs / 27 Kg
Package 1 Width	7 in / 17.78 cm
Package 1 Gross Weight	63 lbs / 29 Kg
Package 1 Height	8 in / 20.32 cm
Package 1 Length	21 in / 53.34 cm

Prowinch LLC Certified under Standard Quality Management Systems ISO 9001 info@prowinch.com

